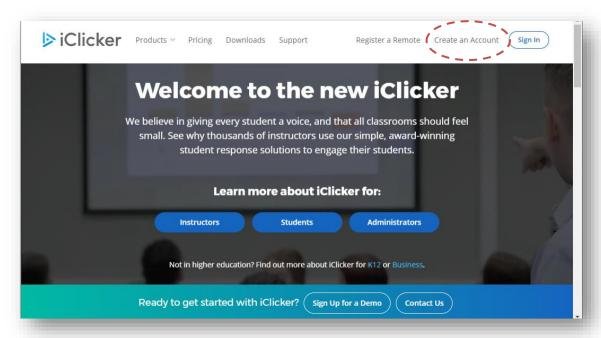


iClicker Account Setup Guide - Student

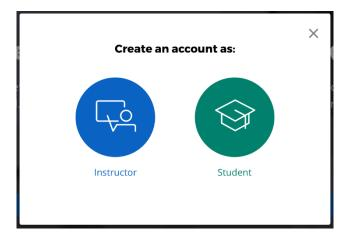
A guide to help you create and activate an iClicker account

➤ Go to: <u>www.iclicker.com</u>

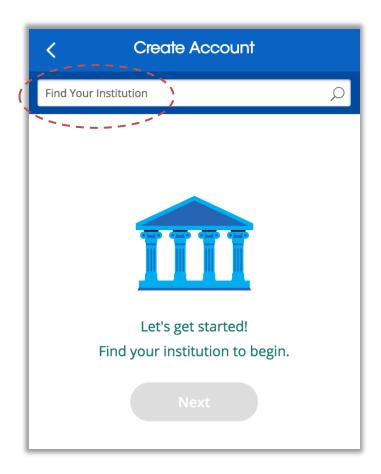
Click on: Create an Account




> Select: Student



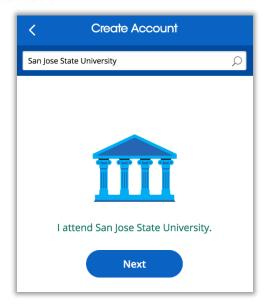




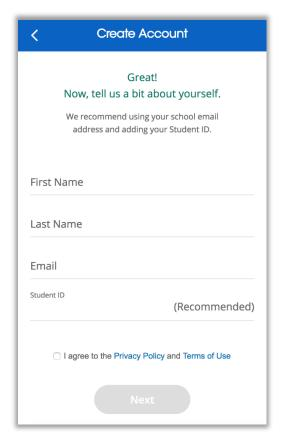
➤ In the Find Your Institution field, enter "San Jose State University"







> Complete account form with name, SJSU email, Student I.D., and policy agreement.




This account is all you need to use iClicker polling on a laptop computer with a web browser.



If you want to use iClicker on a SmartPhone, you can download the iClicker Reef app:

From Google Play:



From Apple App Store:

